

_____ pa Control Syster

BALBA

BP200 CUSTOMIZED TO FIT YOUR NEEDS

Smoothly integrates with bwa™, ControlMySpa™, bba™ and Balboa's Topside Panels.



- · Lowest cost, entry level BP system
- · Attached or remote heater
- \cdot BP capable features
- WiFi(bwa™) / ControlMySpa™/Balboa Bluetooth Audio (bba™)
- Works with the newest TP/SpaTouch™ Panels



FOR MORE INFORMATION Visit us online: www.balboawater.com/BP100/200





SYSTEM SPECS

PRODUCT	VOLTAGE SUPPLY	SENSORS	SPA LIGHTS CONTROLS	PUMP	HEATER
BP200	230V	M7 Patented Temperature Probes	1 Amp Max at 10 volts	2-SPD Pump*	3.0 kW 800 incoloy**

* Other configurations available

** Other heaters available

MOUNTING OPTIONS: FEET



WITH FEET The system can be mounted with feet or brackets.



WITHOUT FEET The system can be mounted with feet or brackets.



EACH FOOT Is mounted to the surface with two screws.



MOUNTING FEET Once the feet are mounted, the system pack is mounted onto the feet in this direction.



SYSTEM PACK Is mounted.

59189 | 0219 BP200

2019 Balboa Water Group. Single Source Solution. All rights reserved. 1382 Bell Avenue | Tustin, CA 92780 | p 714.384.0384 | www.balboawater.com Specifications subject to change without notice.





MOUNTING OPTIONS: BRACKETS



VERTICAL BRACKETS Mounting brackets can be installed vertically.



HORIZONTAL BRACKETS Mounting brackets can be installed horizontally.



BRACKETS The back of the system enclosure has holes for mounting brackets.

ATTACHED HEATER



ATTACHED SPA HEATER

Built with premium materials, the attached spa heater is engineered for easy installation without any loose wires. All in one convenient package!

Optional: Remote Heater available.

59189 | 0219 BP200

2019 Balboa Water Group. Single Source Solution. All rights reserved. 1382 Bell Avenue | Tustin, CA 92780 | p 714.384.0384 | www.balboawater.com Specifications subject to change without notice.





PANELS & OVERLAYS





TP Panels Shown Works with all of Balboa's TP Panels

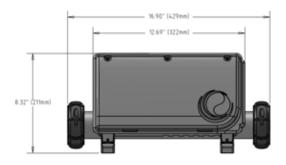
SpaTouch™ Panels Shown Works with all of Balboa's SpaTouch™ 1 & 2 Panels

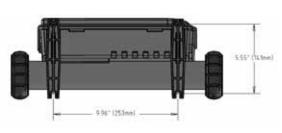
Note


Please refer to Balboa's Topside Panels webpage or scan the QR code for part number and panel information. <u>www.balboawater.com/Topside-Panels</u>



DIMENSIONS







59189 | 0219 BP200

©2019 Balboa Water Group. Single Source Solution. All rights reserved. 1382 Bell Avenue | Tustin, CA 92780 | p 714.384.0384 | www.balboawater.com Specifications subject to change without notice.

