

Spas...bring 'em on!





Future compatibility Easy care and maintenance Fits all, and we mean all, spas



Creating products. Building relationships.



This product is the simplest, most flexible solution when it comes to supporting even the most complex array of spa add-ons and options.

The Y Series offers the kind of simplicity that makes for a genuine top-of-its-class product. It is the natural choice for anyone who wants an easy-to-understand multi-application solution.

With the Gecko Y Series you don't have to wonder about compatibility; instead, there's just the comforting certainty that when you invest in the Y Series, all spa configurations are supported.

What's more, the Y Series also takes into account future compatibility, so you can enjoy peace of mind knowing that you can enjoy the Y Series for years to come.

Compatible with:



Total flexibility, total compatibility, total satisfaction.

Gecko's new Y Series Spa Control System matches any spa available. If it's a spa, the Y Series will adapt to it. This durable, efficient new controller gives you everything you need in a spa control system while taking flexibility to a whole new level.

Gecko Y Series

1. System designed to accept future technologies

The Y Series will remain state-of-the-art for many years to come. It's an investment for today, and the future.

2. AMP connectors/quick connectors

AMP connector and quick connect versions of the Y Series packs are both available.

3. Single platform covering low to high-end spas From simple entry level hot tubs to complex swim spa systems,

the Y Series meets all requirements.

4. Field-serviceable parts


The Y Series provides easy access to the control board for all maintenance and replacement requirements. Keypad auto detection options are also featured.

The bottom line? The Y Series will fit each and every spa produced today and well into the future. With the Y Series: you're ready.

in.ye dimensions:








in.yt dimensions:




















in.seal watertight protection

The in.seal provides extra level of protection against water infiltration. Connectors and power box are designed to be watertight and no water can be in direct contact with electrical components.



in.flo solid state monitoring

The in.flo is an all-electronic dry-fire protection that is built-in the heat.wav heater. The in.flo eliminates the burden of adjustments, calibrations and failures associated to usual water flow sensors.



in.t.cip water temp. algorithm

The Y Series also monitors water temperature through in.t.cip, our breakthrough software algorithm that calculates optimal time to start pumps and get water temperature readings.



in.stik software auto-uploader

The in.stik is a pen drive software auto-uploader with an in.link connector. The in.stik connects to the spa control system and contains software to program or configure itself. The data upload and update occurs automatically.



in.touch you're always in touch with your relaxation

All Y Series packs support the in.touch WiFi interface, allowing you to use your favorite iOS device to communicate with your spa.

North American Models

General specifications:

Environmental:

- Operating temperature: 32°F (0°C) to 136°F (58°C)**
- Storage temperature: -13°F (-25°C) to 185°F (85°C)
- Humidity: up to 85% RH, non condensing
- IPx5 level of waterproofing
- ** Certain current limits may apply. Please talk to your customer service representative for more information.

Mechanical:

in.ye

- Weight: up to 9.7 lb (4.4 kg)
- Dimensions: (W x H x D) 19.598" x 10.75" x 2.875" (497 x 273 x 126 mm)

in.yt

- Weight: up to 12 lb (5.45 kg)
- Dimensions: (W x H x D)
 19.58" x 14.5" x 5.1" (497 x 368 x 130 mm)

UL/CSA Standards:

- UL 1563 Sixth Ed.
- UL File: E182156
- CSA No. 22.2 218.1-M89



Y Series UL/CSA electrical specifications

Input rating:	120/240 V nominal (+5/-10%)
	60 Hz nominal +1.5 / -1.0 Hz
	(2 lines required with neutral) 48 A Max,
or (in.ye-3 only):	120 V nominal only (+5/-10%)
	(single line with neutral) 16 A Max

Heat.wav rating:

Voltage:	120 or 240 V, 60 Hz
Wattage:	4~kW at 240 V, $1~kW$ at $120~V$ (optional 5.5 kW et 240V)
Flow rate:	Minimum of 18 GPM (68.1 LPM) is required

Device	Voltage	Maximum current	ye-3 *1	ye-5	yt-7 * 7	yt-12 * 8
Pump1(2-spd)	120 or 240 V	15 FLA/60 LRA (inrush)	•	•	•	•
Pump 2 (2-spd)	120 or 240 V	15 FLA/60 LRA (inrush)	•*2	•*4	•	•
Pump 3 (2-spd)	120 or 240 V	15 FLA/60 LRA (inrush)		•* ⁵	•	•
Pump 4 (2-spd)	120 or 240 V	15 FLA/60 LRA (inrush)				•
Pump 5 (1-spd)	120 or 240 V	15 FLA/60 LRA (inrush)				•
O3/CP	120 or 240 V	6 FLA/10 A	•*3	•		•
A1	120 or 240 V	15 FLA/60 LRA (inrush)				•
Blower	120 or 240 V	15 FLA/60 LRA (inrush)				•
CP	120 or 240 V	6 FLA/10 A			•	•
O3	120 or 240 V	6 FLA/10 A			•	•
Direct out 1	120 or 240 V	10 A (always on)		•*6	•	•
Direct out 2	120 or 240 V	10 A (always on)			•	•

 $^{*\,1}$ This model can be converted to a dedicated 120 V model.

 $^{\ast \, 2}$ Pump #2 can only be installed if Pump #1 is a single-speed pump.

 * ³ Total of Pump #1-low (or Pumps #2) and O3/ CP cannot exceed 15 FLA.

* ⁴ Total of Pump #2 and Pump #3 cannot exceed 22 FLA.

* ⁵ Pump #3 can only be installed if Pump #2 is a single-speed pump.

 $^{*\ 6}$ Total of Pump #1-low,O3/ CP, and Direct #1 cannot exceed 15 FLA.

*⁷ If CP is used, Pump 3 must be 1-speed Total of pump 1-low, O3 and Di1 must not exceed 15 FLA Total of P3, CP, and Di2 must not exceed 15 FLA

*⁸ If A1 is used, Pump 4 must be 1-speed Total of O3 and Di1 must not exceed 15 FLA Total of P3, CP, and Di2 must not exceed 15 FLA Total of P5, and B must not exceed 15 FLA Total of P4, and A1 must not exceed 20 FLA

European Models

General specifications:

Environmental:

- Operating temperature: 32°F (0°C) to 136°F (58°C)**
- Storage temperature: -13°F (-25°C) to 185°F (85°C)
- Humidity: up to 85% RH, non condensing
- IPx5 level of waterproofing

** Certain current limits may apply. Please talk to your customer service representative for more information.

Mechanical:

in.ye

- Weight: up to 9.7 lb (4.4 kg)
- Dimensions: (W x H x D) 19.598" x 10.75" x 2.875" (497 x 273 x 126 mm)

in.yt

- Weight: up to 12 lb (5.45 kg)
- Dimensions: (W x H x D)
 19.58" x 14.5" x 5.1" (497 x 368 x 130 mm)

TUV Standards:

- EN/IEC 60335 2 60: 2003/2002 EN/IEC 60335 1: 2002/2001 (incl. Corr. & Am. up to 2004)
- EN55014-1
- EN55014-2
- EN61000-3-2
- EN61000-3-3



Y Series TUV electrical specifications

Input rating:	230 V nominal with neutral (+5/-10%)
	50 Hz nominal (+1.5 / -1.0 Hz)
	Monophase system 48 A max
	Biphase system 20 A max per phase
in.yt only	Triphase system 16 A max per phase
or (in.ye-3 only):	230 V nominal only (+5/-10%)
	monophase system 40 A max

Heat.wav rating:

Voltage:	230 V, 50 Hz
Wattage:	3.7 kW at 230 V
Flow rate:	Minimum of 18 GPM (68.1 LPM) is required

Device	Voltage	Maximum current	ye-3	ye-5	yt-7 * ⁶	yt-12 * 7
Pump1(2-spd)	230 V	15 FLA/60 LRA (inrush)	•	•	•	•
Pump 2 (2-spd)	230 V	15 FLA/60 LRA (inrush)	•*1	•* ³	•	•
Pump 3 (2-spd)	230 V	15 FLA/60 LRA (inrush)		•*4	•	•
Pump 4 (2-spd)	230 V	15 FLA/60 LRA (inrush)				•
Pump 5 (1-spd)	230 V	15 FLA/60 LRA (inrush)				•
O3/CP	230 V	6 FLA/10 A	•*2	•		•
A1	230 V	15 FLA/60 LRA (inrush)				•
Blower	230 V	15 FLA/60 LRA (inrush)				•
СР	230 V	6 FLA/10 A			•	•
O3	230 V	6 FLA/10 A			•	•
Direct out 1	230 V	10 A (always on)		•* ⁵	•	•
Direct out 2	230 V	10 A (always on)			•	•

* ¹ Pump #2 can only be installed if Pump #1 is a single-speed pump.

 $^{\ast \ 2}$ Total of Pump #1-low (or Pumps #2) and O3/ CP cannot exceed 20 FLA.

- * ³ Total of Pump #2 and Pump #3 cannot exceed 20 FLA.
- * ⁴ Pump #3 can only be installed if Pump #2 is a single-speed pump.

 $^{*\,5}$ Total of Pump #1-low,O3/ CP, and Direct #1 cannot exceed 20 FLA.

* ⁶ If CP is used, Pump 3 must be 1-speed Total of pump 1-low, O3 and Di1 must not exceed 20 FLA Total of P3, CP, and Di2 must not exceed 20 FLA

*⁷ If A1 is used, Pump 4 must be 1-speed Total of O3 and Di1 must not exceed 20 FLA Total of P3, CP, and Di2 must not exceed 20 FLA Total of P5, and B must not exceed 20 FLA Total of P4, and A1 must not exceed 20 FLA



Gecko Alliance 450 des Canetons, Quebec City (QC), G2E 5W6 Canada, 1.800.78.GECKO 9225 Stellar Court, Corona, CA 92883 USA, 951.667.2000

© Groupe Gecko Alliance Inc., 2014 All trademarks or registered trademarks are the property of their respective owners.

www.geckoalliance.com

Printed in Canada Rev 01-2014